







13 June 2008

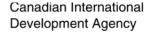
The Results of the Voter Registration Audit II in Cambodia

Prepared for NDI by Anastasia S.

Supported by:













Three criteria used to evaluate the performance of the voters' list:

- Comprehensiveness proportion of eligible voters included on the voters list.
- 2. Currency whether the information is updated in timely fashion
- 3. Accuracy the rate of error in entering data on individual voters (name, address, gender, and date of birth)









VRA

- In August 2007, VRA I conducted prior to NEC Registration Period (Sept-Oct 2008). The voters list audited was the 2006 voters list (the list used in the 2007 commune council elections)
- 380 communes randomly selected multistage stratified random sampling, with ± 3.5% of margin errors and 95% level of confidence.
- NICFEC and COMFREL deployed 385 volunteers on August 10-12, 2007.
- Total sample received from communes: 380 communes (98.7% of target sample communes) from 24 provinces/ municipalities.
- Number of respondents: 3,796 voters (98.6% of target sample)



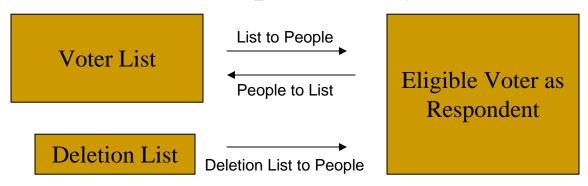






Methodology of VRA II

- 400 communes randomly selected multistage stratified random sampling.
- VRA II conducted with three-way audit:
 - a. *List-to-people* selected 4 names on the voter list and then interviewed them to verified their data in each commune
 - b. *People-to-List* selected and interviewed 6 voters and then verified their data on the voter list in each commune
 - c. Deletion List-to-People selected 2 names from NEC Deletion List (Form 1025) and attempted to verify deletion status.



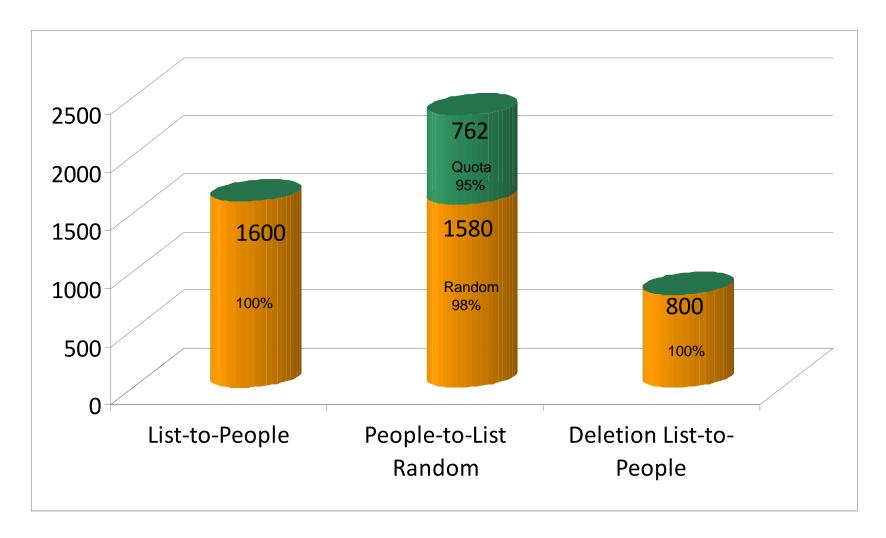








Total respondents = 4,742



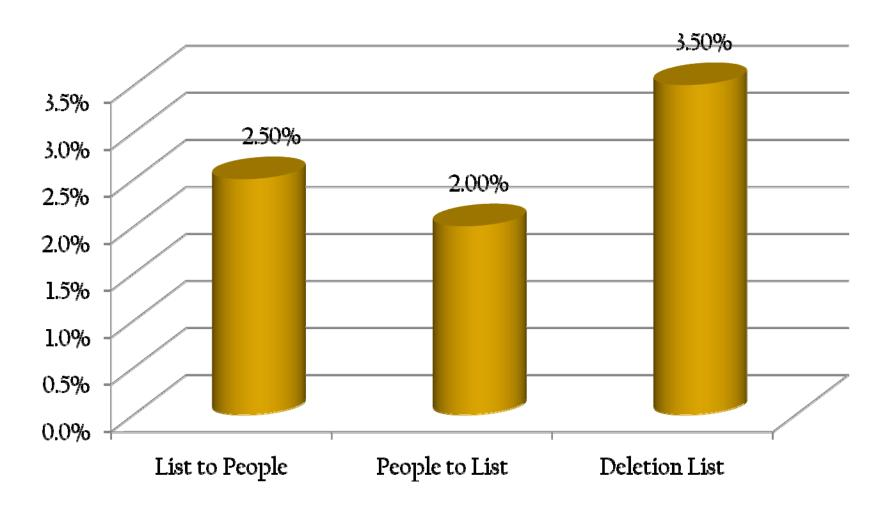








Margin of Error for Each Sample













Audit Results:

Comprehensiveness (1): The registration rate

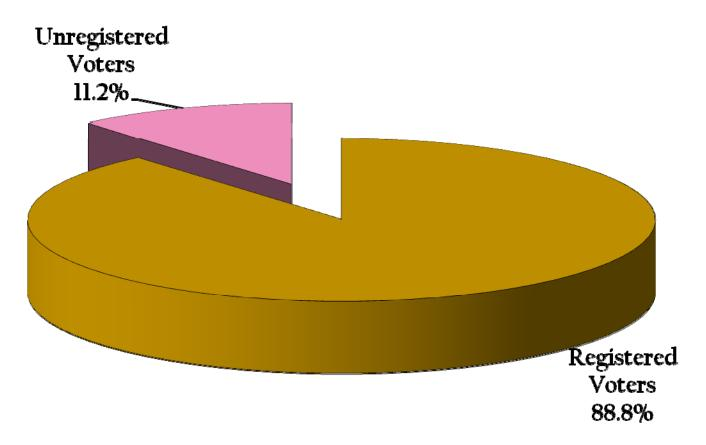








Voter Registration Rate in VRA I



N = 2,278; People-to-List (verifying information from eligible voters to the voters list)

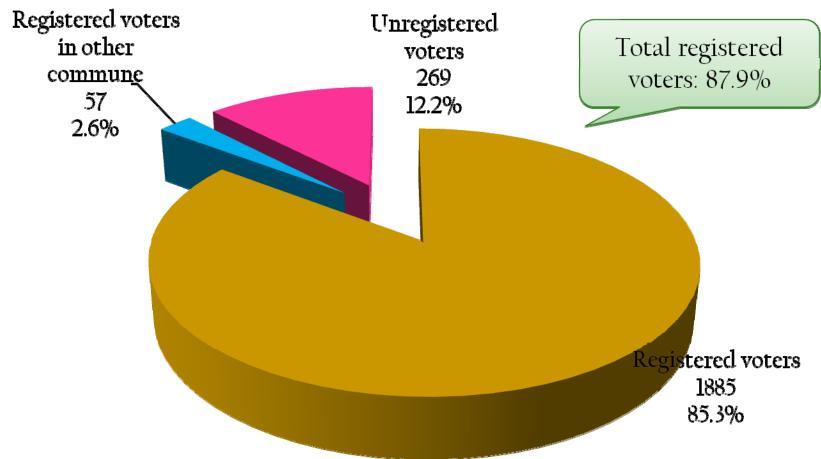








Voter Registration Rate in VRA II



N = 2,211; People-to-List (verifying information from eligible voters to the voters list)



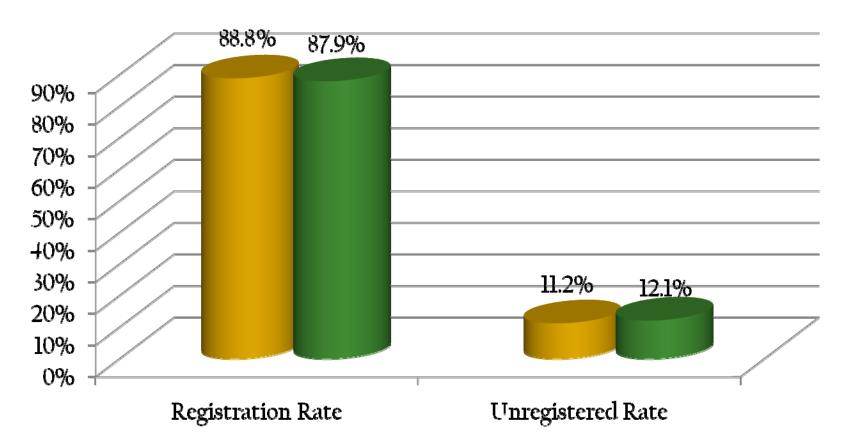






From VRA I & II: Comparison Voter Registration Rate

■VRAI ■VRAII



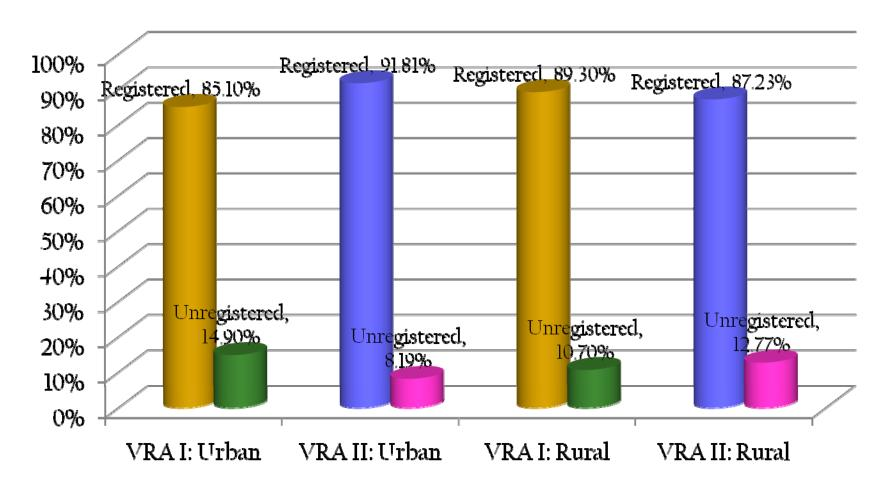








In VRA I & II: Comparison of Registration Rate by Urban & Rural



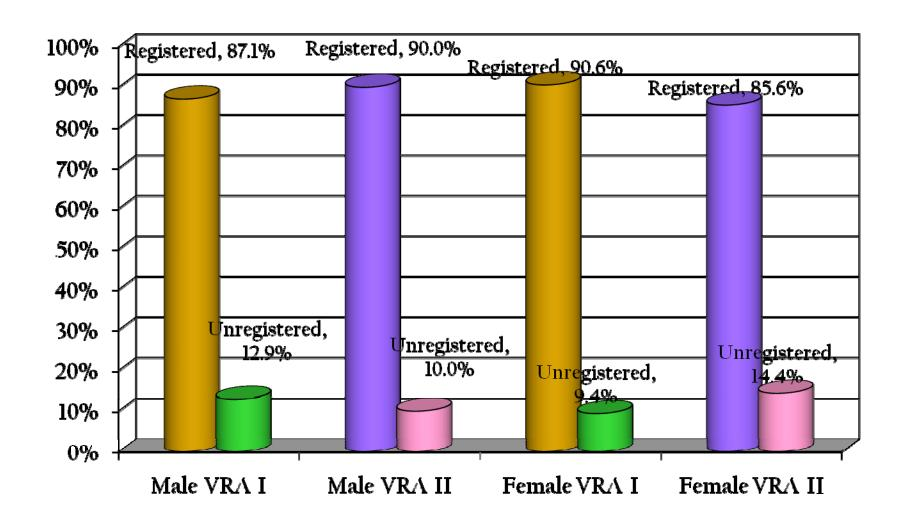








Voter Registration Rate by Gender





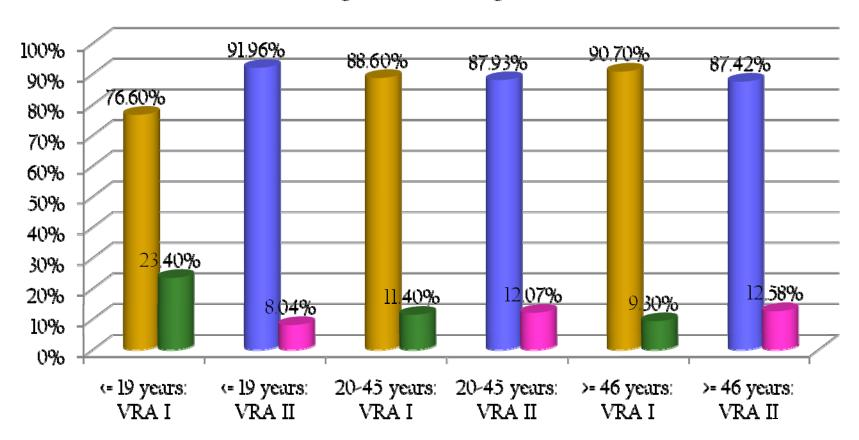






Comparison Registration Rate by Age between VRA I & II

■ Registered ■ Unregistered



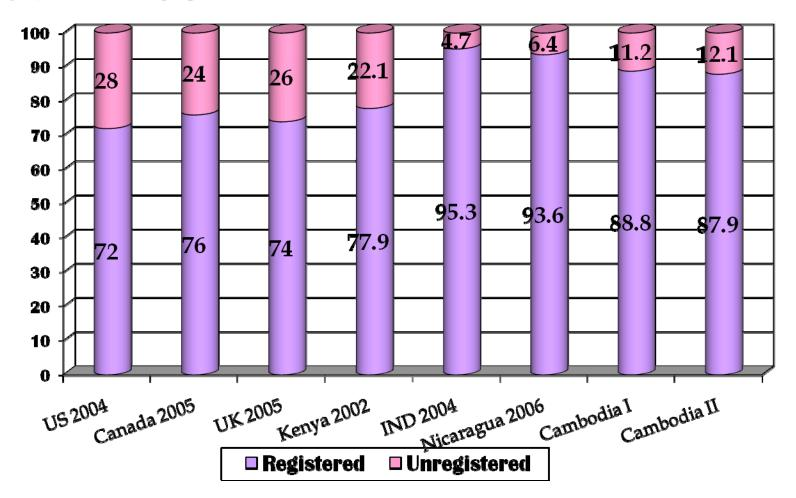








Registration Rate in Other Countries













Audit Results

Comprehensiveness (2): Who are the unregistered voters?










Unregistered Voters by Gender in VRA II



N = 267; Unregistered voters in People-to-List and is not registered in other commune



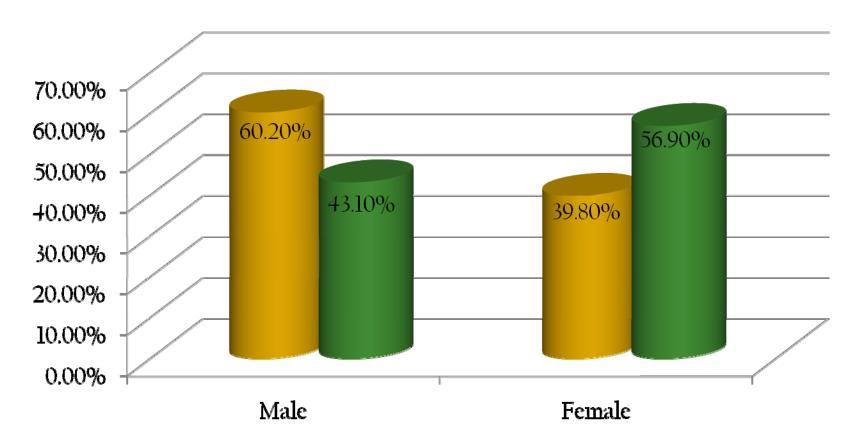






Comparison of Unregistered Voters by Gender in VRA I & VRA II

■VRAI ■VRAII





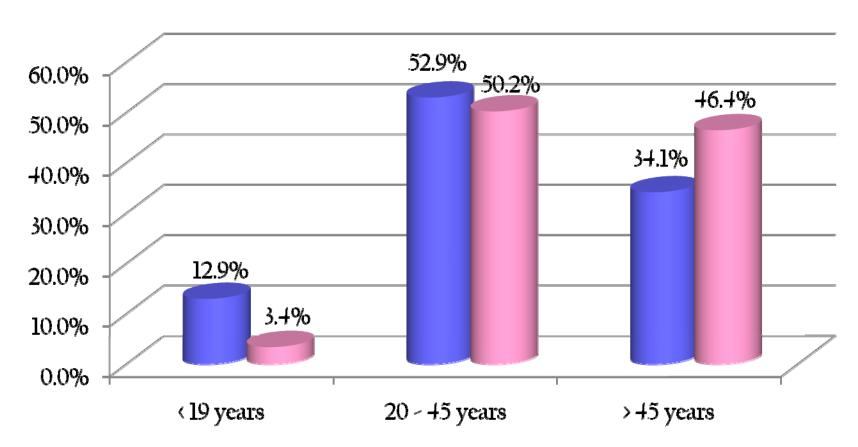






Comparison of Unregistered Voters by Age in VRA I & II

■VRAI ■VRAII



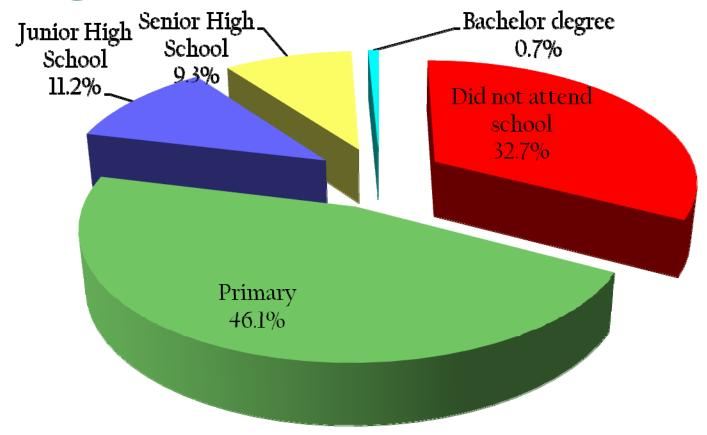








Education Background of Unregistered Voters in VRA II



N = 269; Unregistered voters in People-to-List and is not registered in other commune









Audit Results

Currency – Does the voters' list contain all eligible voters?

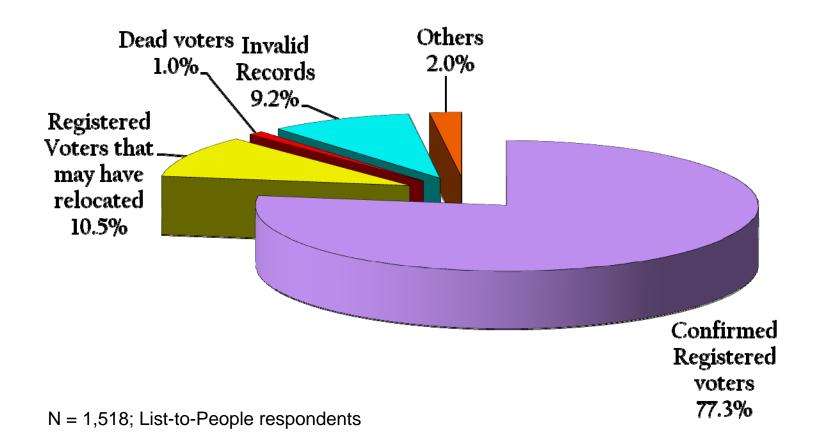








Results of Verifying Names on the Voters List – VRA I



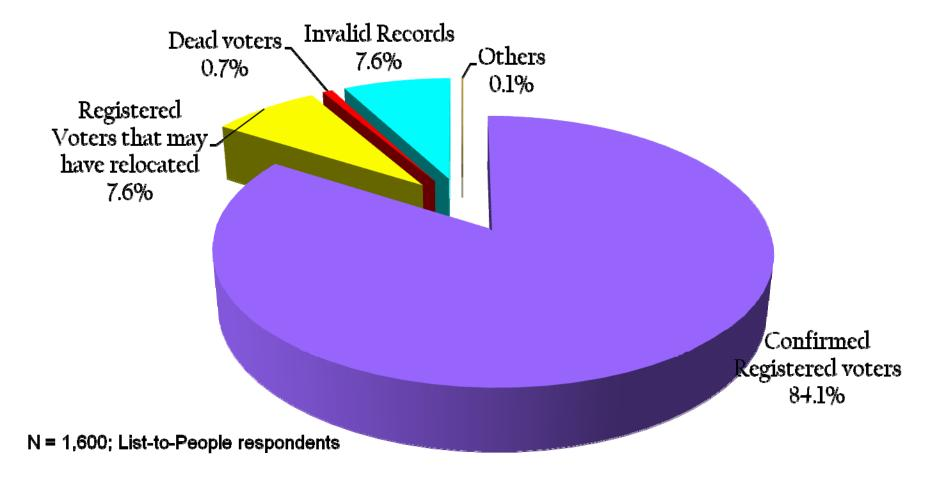








Results of Verifying Names on the Voters List – VRA II





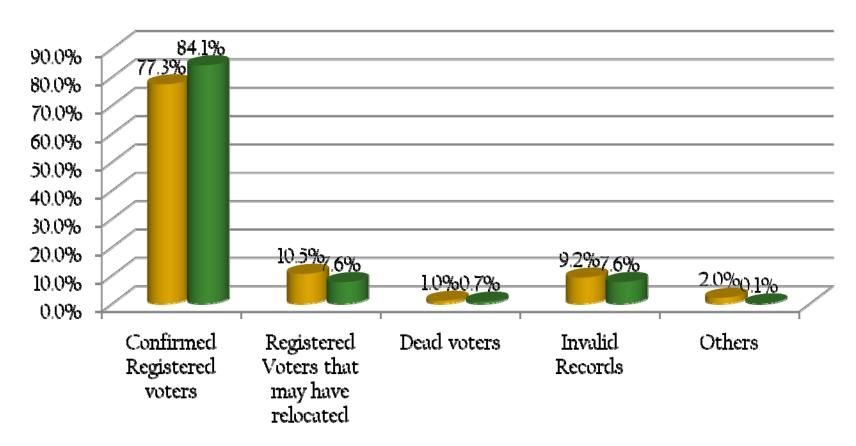






Comparison of the Verifying Names on the Voters List in VRA I & II

■VRA I ■VRA II













Audit Results

Accuracy of the Voters' List

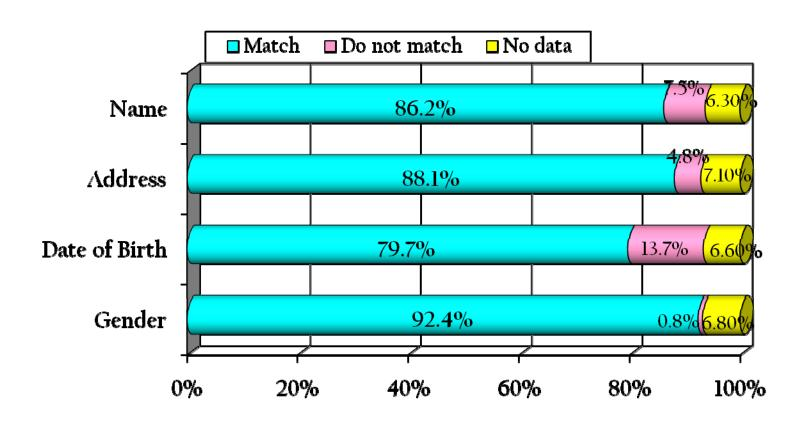








Accuracy of the Voters List – VRA I



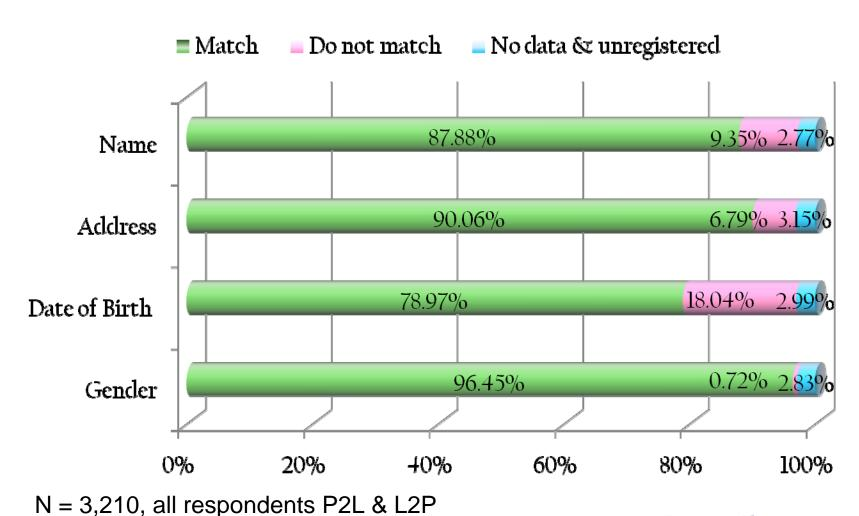








Accuracy of the Voters List - VRA II













Audit Results

Condition of the Deletion List

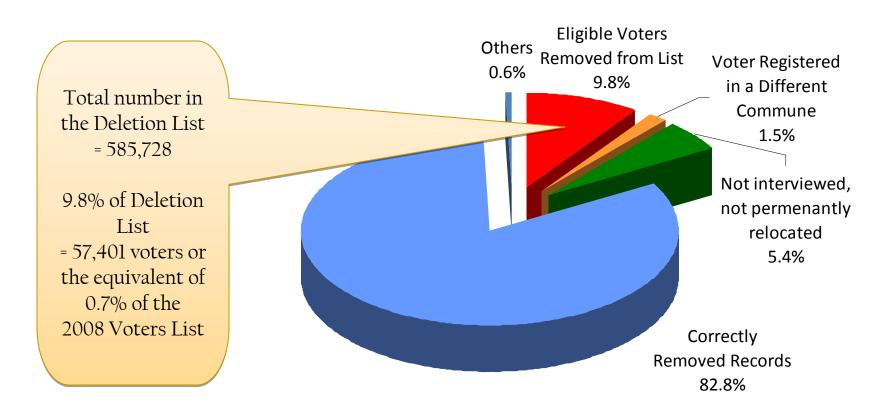








Results of Verifying Names on the Deletion List (Form 1025)



N = 800, Deletion List

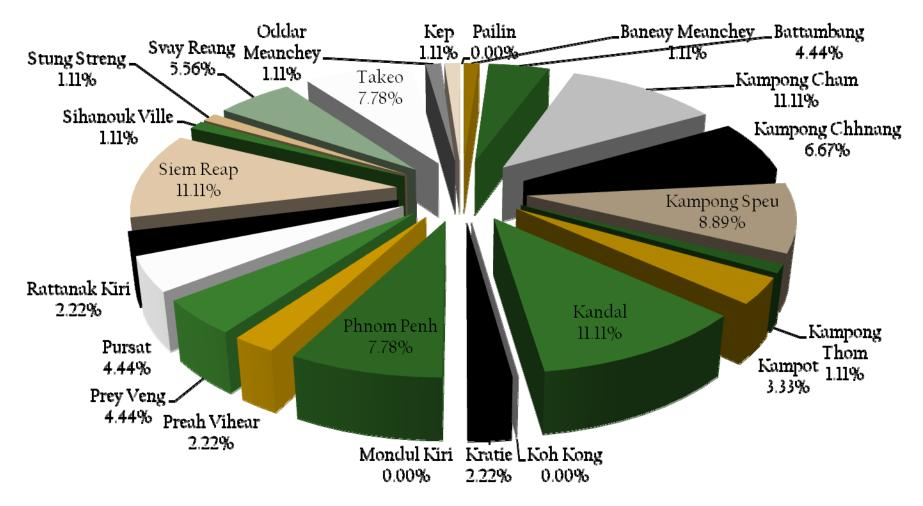








Location of Eligible Voters Found on the Deletion List











Voters' Behavior, Opinion & Participation on Voter Registration

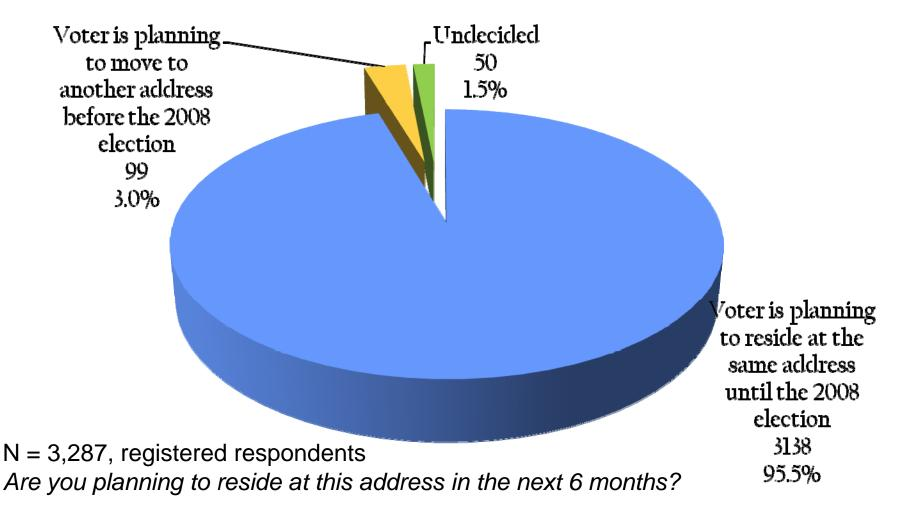








Intention to Reside at the Same Address until the 2008 Election, VRA II



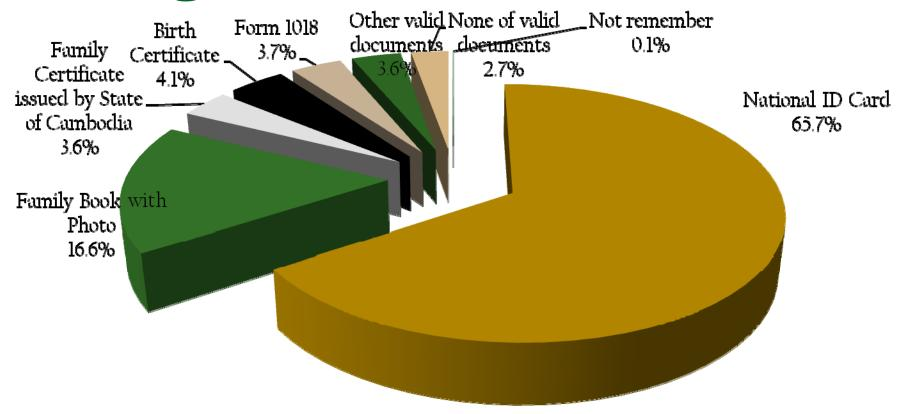








Identity Documents Used by Voter for Registration, VRA II



N = 3,278, registered respondents
Which identity document did you use for voter registration?

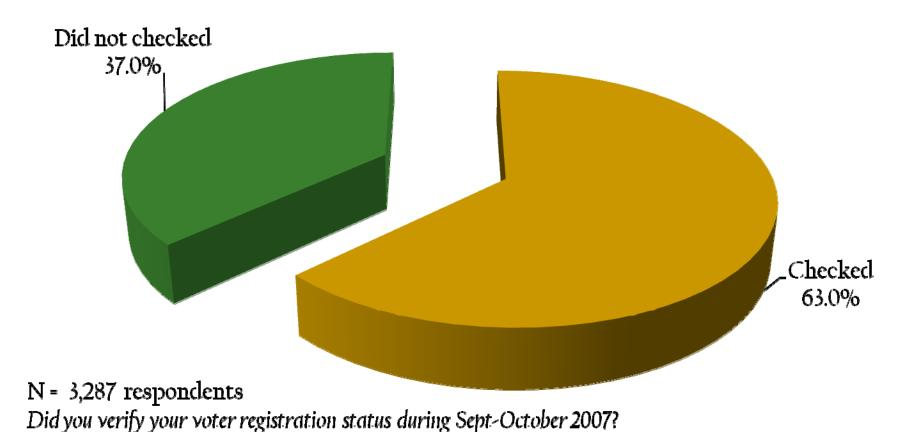








Did Voters Check their Names on the Voters List in Sept-Oct 2007?














Other Information on Voters









Voter Awareness of the Date of Election Day

Aware Do not aware 70.70% 80.00% 61.70% 70.00% 60.00% 50.00% 38.30% +0.00% 29.30% 30.00% 20.00% 10.00% 0.00% 2008 as the election year July as the election month










Voter Awareness about the Voter Information Notice (VIN)



N = 3,286 registered respondents Do you know about the voter information notice?

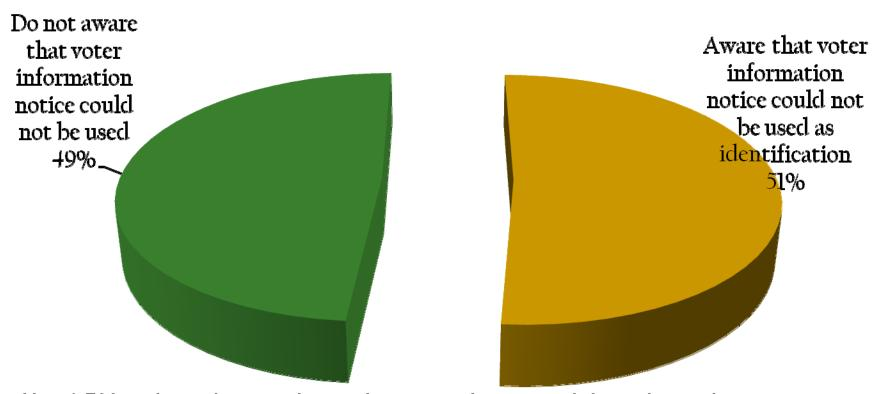








Voter Awareness that the Voter Information Notice can not be used as an identity document



N = 1,500 registered respondents who aware about voter information notice If you aware, can you use the voter information notice as an identification document to vote?

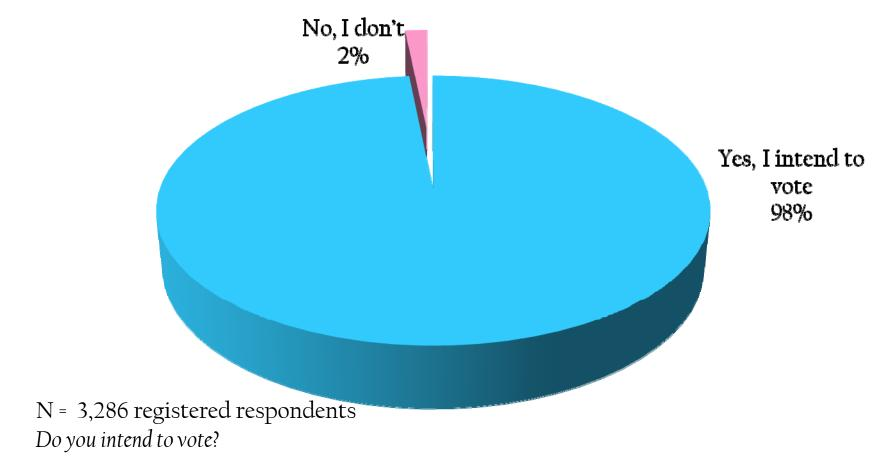








Intention to Vote











$\overline{\parallel}$

Recommendations

It is NEC's responsibility to safeguard the right to vote of every elector including those whose names have been incorrectly deleted from the voters list.

The VRA group recommends the NEC take the necessary measures possible to restore those voters to the voters list so that they may vote on July 27, 2008.

















Thank you.

Supported by:





